
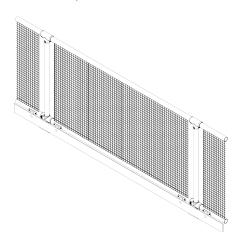
Balustrade / Toeboard

For level applications, greater than one metre (FFL) requiring NCC and AS1657 compliance





Key features

- > Modular flexibility
- No-weld assembly
- > Flat pack delivery
- > Reduced corrosion > Colour options
- > Available ex-stock
- > BIM & CAD Support

Applications suited to

- Retaining walls and carparksAccommodation units

- Sporting facilities and stadiums
 Public transport and sightseeing
- > Fire and access stairs
- > Footbridges and culverts
- Loading bays and mezzanines
- > Refer to applicable Aust Standards and Building Codes.

Specification Summary

Supply and install the proprietary CB20M barrier system to substrate according to Moddex specifications, or by a Moddex accredited installer.

Technical Data

Material

Stanchions, rails & balustrades	Steel/grade C250 & 350
Toeboard type MD515M	<u>Magnelis</u>
Clamp fittings	Malleable Cast iron
Clamp locking screws	Stainless Steel (304)

Protective coating

Stanchions, rails and balustrades	G390 Hot-dip Galvanized (min 390g/m²)
Clamp fittings	Hot-dip Galvanized with patented protective coating on threads
Optional	Powder coating and paint specs*

*The standard process for Powder Coated and Painted handrail products is as follows: black steel is used for fabrication. The steel is sand blasted and a zinc primer coating is applied. The powder coat / paint coat is then applied over the zinc primer creating a dual shield pating with a decorative finish.

Dimensions

Variable depending on building/application/ code

Stanchions

Diameter	48.3mm OD 41.9mm ID
Nominal Thickness	3.2mm - 4.0mm (loading dependent)
Rails	

Diameter	48.3mm OD 41.9mm ID	
Nominal Thickness	3.2mm	

Base Plate NI a mail m a I

Thickness	10.0111111
Mesh	
Mesh Size	25mm v 25mm v 3 25mm

Mesh Size	25mm x 25mm x 3.25mm
Clamp fittings	
Thickness	5.0mm (approx)
Locking screws	M12 x 1.75 x 11mm - DEXX [®] Drive

Toeboard

Height	120mm
Width	9mm

Variable depending on building/application/

Stanchion with clamps	7.2 to 8.0kg
Rail @ 6.0m	21.6kg
Balustrade Panel @ 2.0m	29kg

Fixings

Stanchion attachment to

Concrete	M12 galvanized mechanical concrete anchor
Structural steel	M16 galvanized high tensile bolt set
*Other Fixing options are availble on request	

Compliance

Moddex CB20M balustrades are designed and manufactured in accordance with building regulations (NCC & BCA) Australian Standard AS/NZS 1170:2002 and relevant statutory WHS Codes of Practice/ Guidelines.

Galvanized to AS 4792 and AS/NZS 4680:2006 (where applicable).

Testing

Testing and performance based on requirement of Australian Standard AS1170.1 Clause 3.6 Table 3.3. Stringent vibration endurance tests have been performed and independant testing has been carried out to confirm the suitability of the Moddex system in maritime conditions.

Warranty

5 years from date of purchase subject to correct installation, use and maintenance in accordance with manufacturer's specifications and recommendations, unless otherwise negotiated at the time of purchase.

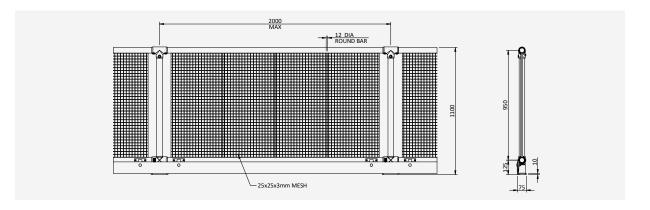
- Refer maintenance manual

Inspection & Maintenance

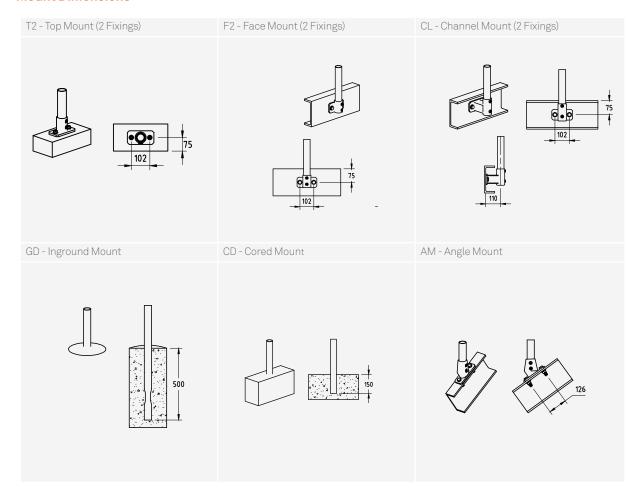
Visual inspection for any damage or loose fixings must be done periodically and prior to use.

No certified maintenance required. Basic wear and tear preventative maintenance is recommended, as per manufacturer's specifications and recommendations.

Technical Information



Mount Dimensions



Standard References

Extract of National Construction Code (NCC) Table 2.16a Barrier Construction

Openings in a balustrade or other barrier must be constructed in accordance with the following:

- 2. Any opening does not permit a 125 mm sphere to pass through it and for stairs, the space is measured above the nosings; and
- $\textbf{3.} For floors more than 4\,\text{m}\ above\ the\ surface\ beneath,\ any\ horizontal\ or\ near\ horizontal\ elements\ between\ 150\,\text{mm}\ and\ 760\,\text{mm}\ above\ the\ surface\ horizontal\ elements\ between\ 150\,\text{mm}\ and\ 760\,\text{mm}\ above\ the\ surface\ horizontal\ elements\ between\ 150\,\text{mm}\ and\ 760\,\text{mm}\ above\ the\ surface\ horizontal\ elements\ horizontal\ elements\ between\ 150\,\text{mm}\ and\ 760\,\text{mm}\ above\ the\ surface\ horizontal\ elements\ horizon$ floor must not facilitate climbing.

Important Note: Failure to supply and/or install proprietary product in accordance with above Standards and codes, specification and instructions, voids complete system certification and/or warranty.

For information or technical support please contact us